

TCQG News

Serving Northwest Harris, Montgomery & Waller Counties. Texas

Volume 16 Issue 11

November 2021

From The President's Stash

It's hard to believe that Thanksgiving is almost here and Christmas will not be far behind. This is the time of year where we look back and think of how blessed we are.

I hope you all have renewed your membership. You must be an active member by Oct. 31 in order to enter a quilt in our show.

The Holiday Bash will be held December 7th. Lisa Hart, Holiday Bash Chair will be at the November meeting to sign up people to bring an appetizer or dessert. Look for her in the lobby of the church. She also needs volunteers to help set up for the Bash and clean up afterwards. We always have so much fun at the Bash. I hope you will contact Lisa to volunteer.

Our Charity Bee is in need of stocking stuffers. Sharon Castillo has a list of items that our partners enjoy receiving. If you can provide any of these, please bring them to our November or December meeting.

Our 2022 Quilt Show Chairs are receiving fabulous entries for the quilt show. Please go to <u>tricountyquiltguild.org</u> to complete your registration form. You can even pay the entry fee online.

I look forward to seeing each of you at our November meeting. Janet Winkler

Welcome to all Members!! Many of you put in volunteer hours each month but cannot always make a guild meeting, just email me at the guild's email address {tricountyguild@gmail.com} and let me know your hours so I can include those in our monthly report. Also, please...when signing in for the guild meeting, give yourself two (2) hours credit for participation plus any volunteer hours you have accumulated. Becky Burkett

Meetings begin promptly at 7pm, so we can adjourn on time. The front doors will be closed at 6:55, and the members will be asked to take their seats. This will allow the various committee heads & board members to get into the meeting on time. Come early so you have time to sign in, check out any raffles or upcoming workshops, visit the magazines, etc.

Inside this issue:

President's Stash	1
Show and Tell	2-3
Speakers, Workshops	5-6
& Fun Stuff!	
Show News	<i>7-9</i>
BOM	11-12
Other Quilt Shows	13
Tri-County's Fabu-	14
lous Bees	
Charity Bee,	15-16
Community Service	
Shopping	18-21
Guild Officers &	22
Committee Chairs	



NovemberB OM

Meetings eld Baptist Ch

Fairfield Baptist Church 27240 Highway 290 Cypress, Texas On 290 westbound between Mueschke and Mason Roads Ist Tuesday of the month, 7pm-9pm tricountyguild@gmail.com

October Show and Tell















October Show and Tell

















Notice

Fairfield Baptist Church no longer sponsors Open Gym. This is the program that you supported by bringing non-perishable food items to our meetings. Thank you for your past donations. We ask that you discontinue bringing items to the meetings. We will let you know if this changes at some point in the future.

Notification of Annual Guild Meeting

The annual meeting of Tri-County Quilt Guild will be December 7, 2021 at 7:00pm. Election of 2022 Officers will be held and we will celebrate with our Holiday Bash. Please plan to attend.



Speakers and Workshops and Fun Stuff!



NOVEMBER 2, 2021

Speaker— Tana Mueller

The title of her Lecture is Cop 2 Crayons.



Crayon Enthusiast?

Tana is our crayon art enthusiast. Opening a new box of crayons, with their own unique colorful fresh smell, quickly motivates her to begin work on her next project.

Tana has been coloring and drawing since 3 years of age. She started drawing her own artwork designs in 1986, through "designs by tana", and began adding crayon techniques to quilt projects in 2005. Tana became a Licensed Designer for The Blank Quilting Corp. of New York, NY, in November 2013. To date she has created 30 colorful fabric collections and now has two basic lines of fabric.

Tana is a native Texan and specializes in western, country and farmhouse designs related to childhood experiences or memories. She currently has over 1500 artwork line drawings that are or have been used for fabric collections, applique patterns of crayon art patterns.

Tana uses her crayon technique to create her artwork for her fabric lines.

You may be a crayon enthusiast too, if you can you sit and color for hours, own every crayon color ever made, enjoy the peace and relaxation coloring brings your inner spirit, or you can't wait for the next color technique or new project. While it's not necessary to know how to draw or stay within the lines, a crayon enthusiast must be patient about the art.



Holiday Bash Update We are in the planning stages for our 2021 Holiday Bash that will take place on Tuesday, December 7th. This has been a guild tradition for many years. In 2020 we had a speaker via Zoom and she was with us all the way from Australia. There will be some changes in 2021 from our traditional format, but we will certainly have a great time. Come to the October meeting for an update and continue to watch the newsletter and blog.

In the meantime, you can start working on a festive holiday hat and even a Christmas theme or other holiday mask if you would like. We always enjoy seeing everyone's holiday creations at the Holiday Bash.

Lisa Hart







Kathy	Ranney	01 Nov
Marie	Scantlebury	01 Nov
lda	Anderson	02 Nov
Rachel	Clemence	02 Nov
Shelly	Wiggins	02 Nov
Eva	Ellison	05 Nov

Candi	Hays	05 Nov
Charlotte	Landgraf	05 Nov
Susan	Kahlich	08 Nov
Shirley	Whitley	08 Nov
Sheila	Kristynik	10 Nov
Linda	May	10 Nov
Valerie	Wagner	12 Nov
Eileen	Egloff	13 Nov
LIICCII	Lgion	10 1101

Jan	Chambers	14 Nov
Buina	Collins	15 Nov
Dullia	COIIITIS	10 1100
Ann	McMullin	15 Nov
Jeannet	Hooper	16 Nov
Janet	Winkler	17 Nov
Kim	Baker	19 Nov
Patty	Jimenez	20 Nov
Barbara	O'Donnell	20 Nov

Virginia	Phillips	21 Nov
Donna	Welmaker	21 Nov
Theda	Flournoy	24 Nov
Jan	Davidson	25 Nov
Cathy	Brown	26 Nov
Diana	Reed	26 Nov
Janet	Cary	27 Nov
Paula	Love	27 Nov

2022 QUILT SHOW NEWS





2022 Kaleidoscope of Colors

n case you didn't make it to our meeting last week, I wanted to remind everyone that entries for the quilt show are now being accepted online at https://tricountyquiltguild.org/. If you look at the right-hand side of the screen, there will be a link for the quilt show entry form. If you need the password to enter a quilt, please contact Barbara and she will let you know what it is. It is also listed in an email sent to members on the 14th of October.

The form is the same as what we've used in the past except that it's online since we had to move to a new platform. All members are eligible to submit a quilt entry. If you have a friend who currently isn't a member but is interested, now is the time to encourage them to sign up so they can enter a quilt.

Some particulars - you **must** be a **paid member** no later than **October 31st** in order to submit a quilt entry. Becky has sent out a previous email outlining the various ways to become a member; one of the ways to pay is also on the same website if that makes it easier for you.

The last day to enter a quilt is midnight (CST) December 7, 2021, for the 2022 quilt show. I strongly encourage you to **not wait** until the last minute. Since this is a new platform for all of us, and only 2 chairs (me and Debbie Kelton), that could make it a challenge to answer all possible questions in the final 48 hours if a lot of people delay entering their quilt.

You are encouraged, but not required, to pay online at the same time you submit the quilt entry. Likewise, 2 pictures of the quilt are needed. If you are not comfortable attaching a picture of the quilt, that is absolutely no problem at all. You are welcome to give it to me in person at the next guild meeting (please write your name in ink on the back of 2 photos), or you can text or email it to me.

If you have any questions at all - maybe you are not comfortable entering the information online or there's some confusion, etc. - please do not hesitate to reach out to me. I may not always be able to answer immediately but I am trying my best to answer all emails, texts, and phone calls within a 24 hour period.

2022 QUILT SHOW NEWS





2022 Kaleidoscope of Colors

I want to make this as easy as I can for everyone so if you have a quilt you'd like to enter but are unsure, please let me know and I can either walk you through it on the phone, or if you prefer you can read the information to me over the phone and I'll type it in for you (in that case you will need to make sure you submit payment and 2 photos separately). If you have a friend or relative who is able to help, that is always an option as well. I want to make sure that the switch to an online form isn't what's holding anyone back from submitting a quilt.

Quilts do not have to be 100% complete by December 7th. There needs to be enough complete so that the picture you submit clearly identifies it as your quilt. So if you just have the top done, or it's quilted but you don't have the binding on until the night before the quilt turn-in next March that is perfectly fine.

Also, we are always looking for individuals to travel with our raffle quilt. If you are interested in selling tickets at a quilt shop or at another quilt guild's meeting, please let us know and we will work out the details with you.

We have most of the vendor booths filled but there are still a few booths left. If you are a vendor or know someone who is, we are still accepting contracts to fill the final spots. Each booth is \$300. And if you have items for tin can **raffle** or quilter's treasure aisle (formerly emporium), I am always happy to meet you to pick items up, or they are always welcome at any meeting.

We can't wait to see you at the quilt show!

Barbara Boone and Debbie Kelton

quilt show chairs

tcqg2022show@gmail.com



Quilters' Treasure Aisle Donations

Donations can be delivered to Fairfield Baptist Church at our regular guild meeting on the first Tuesday of each month between 6:15 pm and 7:00 pm. Please be mindful that all donations must be quilting/sewing/embroidery related.

Items will be considered based on condition:

Sewing machines
Sergers

Sergers Embroidery machines

All items sold at the Quilters' Treasure Aisle resale shop are expected to be in good condition and ready to be used upon purchase. Items needed include:

Quilting fabric

Batting

Notions (needles, pins, thread, rulers, etc.)

Original quilting patterns

Sewing furniture

Storage bins

Stash fabric consisting of pre-cut squares, sashing and under fat quarter size

Sewing/quilting/embroidery books

These are not all-inclusive lists. They will be modified as needed.

Please call Sharon Castillo at 713.828.0861 or email her at sharonfcastillo@gmail.com.

Membership Renewal





MEMBERSHIP RENEWAL

It is time to RENEW your MEMBERSHIP! Because of the quilt show coming up in March 2022. If you wish to enter a quilt, you MUST renew your membership BY OCTOBER 31st. This is different from what we said in the August meeting. After much discussion, the officers decided to extend the deadline for renewal to the end of October instead of making it the October meeting. There are a number of ways you can renew your membership:

Renew online at <u>TriCountyQuiltGuild.org</u>. Here, you can either pay online using a credit card (there is a small convenience fee associated with this) or pay inperson at our next meeting or mail me a check.

Download the form from the old website (<u>HERE</u>). Fill it out, mail it with your check to the address on the form.

Renew in person at the next meeting by filling out our standard form and paying with cash, check or credit card. (Again there is a convenience fee for using a credit card.)

Fill out the paperwork and pay at Quilter's Crossing.

We've tried to give you as many options as we could. If you have any questions, please email me at tricountyguild@gmail.com.

Becky Burkett
Membership Chair

Pa ge

October BLOCK OF THE MONTH





November 2021 BOM
Tri County Quilt Guild
Mosaic Block
Block Name



This block is ALL Half Square Triangles. There are 16 of them, but we'll be making them 4 at a time so it will go quickly. I've washed and starched the fabric to help with the fact we're working with dark colors and bias edges. This block goes together easily; just follow the diagram to place the HSTs correctly.

Cut: Dark green—2 @ 6" squares

Dark red—2 @6" squares

Floral mini print—4 @ 6" squares



NOTE: All seams are sewn with a scant 1/4" seam allowance.

Directions:

Place one green square and one floral square right sides together and stitch a scant I/4" on all four edges. Repeat for the other green square and a floral print.

Place one red square and one floral square right sides together and stitch a scant I/4" on all four edges. Repeat for the other red square and one floral square.



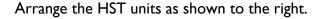
Now cut each pair of fabrics on the diagonal in both directions.

Press the HSTs open and square each to 3-1/2". Then trim off the dog ears. If you have a special ruler, then you can square the HSTs before pressing them

open.

You should have 16 HSTs; 8 with maroon fabric and 8 with green fabric.

October BLOCK OF THE MONTH—



Sew row one together pressing the seam allowances to the left.

Sew row two together pressing the seam allowances to the right.

Sew row three together pressing the seam allowance to the left.

Sew row four together pressing the seam allowance to the right.

Sew the completed rows together and press the seam allowance to one side.



You are finished and the block should look like the example on the left.



Give the block a good press and trim to 12 1/2" square.

If you would, please return the plastic bag your block kit came in so we can reuse it. If you have any questions or comments, please contact me at 918-808-2667 or elainebullard53@yahoo.com.

Thank you for participating in Block of the Month!

Elaine Bullard

2021 BOM Chairperson

Quilt Shows



Date	October 28-31, 2021
Theme	International Quilt Festival Houston
Location	George R. Brown Convention Center
More Information	https://www.quilts.com/
Date	November 13
	Knights of Columbus
Theme	12th Annual Benefit Quilt Show
Location	Columbus Hall, Hempstead, TX
More Information	I 0am—7pm
	Tourn prin
Date	February 25-26, 2022
	Colorado Valley Quilt Guild
Theme	'The Best Little Quilt Show in Texas'
Location	KC Community Center
	190 S Brown St,
	La Grange,TX
More Information	https://www.coloradovalleyqg.com/
Date	March 4-6, 2022
	Tri County Quilt Guild
Theme	Kaleidoscope of Colors
Location	The Berry Center
More Information	https://tricountyquiltguild.org/





Charmaine Fritchey
Queen Bee

Tri-County's Fabulous Bees



Remember: you must be a paid member to participate in our Bees.

Our Bees create a strong sense of a quilting community within the guild. Consider becoming a Beekeeper! Organize your bee, find a location, contact Queen Bee Charmaine Fritchey to let her know, and go from there! If your bee does something unique, contact Janice Toler so she can recognize your bee in the newsletter.



BEE Czars: Meets the 3rd Monday from 5PM-8PM at Quilters Crossing. We choose projects as a group or work on our UFO's. We usually go on two retreats a year. If you are interested in joining this be please call to be put on a waiting list.

Ann Keilers 832-515-1081 or Marian Page 281-797-3014.



Day Strippers: Barbara Clark, BeeKeeper. bclark448@gmail.com Daystrippers is the only bee that has been with TCQG since its beginning. It meets at Cypress Crossing Christian Church on the second Friday of each month from 10 - 2. They work on personal projects and occasionally go on retreats and to quilt shows together. There are currently no openings in this bee. However, you can contact beekeeper, Barbara Clark to be put on a waiting list. New members have been moving in through the list!



Quilter's Dozen: Charmaine Fritchey Beekeeper. cfritchey@gmail.com. Meets the 2nd Thursday at Quilters Crossing from 10-2:30. We have great times together! We have openings for 3 members.



We Bee Quilters: Nancy Terlikoski Co Beekeeper. Nancy_terlikoski@sbcglobal.net. Sarah Ballard, Co beekeeper- mballard I @comcast.net Meets the 2nd and 4th Wednesday of each month at Quilters Crossing from I-4 PM. This bee is a group of quilters who just want to enjoy spending time doing what we love with fellow quilters. We work on our own projects, group projects, exchanges. Anyone who would like to join us is welcome!

Charity Bee & Community Service Bees





Charity Bee meets the 4th Wednesday at Cypress Crossing Christian Church from 9:30am to 2:30pm.

Cypress Crossing Christian Church
15751 Cypress Rosehill Rd, Cypress, TX 77429

Sharon Castillo - 713.828.0861

Ongoing needs for Charity Bee....

- Flannel yardage for the HUGS we donate.
- Blending fabric for BOM (white, white-on-white, beige, etc.)
- New standard size for our baby quilts (minimum 36"x36" square to lap quilt size.)
- Men's quilts; both tops and finished quilts.
- All fabric must be returned from a quilt bundle (finished quilt and all scraps)
- Please include a seven inch square of backing fabric attached to a donated finished quilt.

CHRISTMAS IS JUST AROUND THE CORNER

Please bring Stocking Stuffers

Stocking stuffers - Examples of things to bring: manicure sets, hygiene items (shampoo, deodorant, body wash, shaving cream, disposable razors, toothbrushes/toothpaste, mouthwash, body soap, dental floss, brushes and combs, nail polish, hand sanitizer, chap stick, makeup kits, etc.) Colorful socks and underlings, barrettes, bows, etc. for girls' hair. All hygiene items, including socks and underlings, must be in their original packages. If they are not, they will be discarded. Note pads, journals, pens and pencils, craft supplies, puzzles, playing cards, card games, movies, crayons, flashlights, storybooks, coloring books, crossword puzzle books, sudoku books.

Page 16

Charity Bee & Community Service Bees





Charity Bee meets the 4th Wednesday at Cypress Crossing Christian Church from 9:30am to 2:30pm.

Cypress Crossing Christian Church

15751 Cypress Rosehill Rd, Cypress, TX 77429

9:30 am to 2:00 pm

Sharon Castillo - 713.828.0861

Kenmar Residential Services (formerly Bethesda Lutheran)

The residents at Kenmar Residential have sent their Christmas wish list: Lots to choose from!

- Construction paper, clip board, Markers
- Ball cap
- Activity books
- Wall stickers for children
- Noise making toys
- Hand size balls
- Stuff animals
- Decorative socks
- Easy activity books
- Small backpack
- Calming CDs
- Art supplies
- Pillow cases
- Small toys
- Wall stickers for young adult males

- Inexpensive purse or backpack for wheelchair, possible female wallet
- Large crayons
- Magazines
- Gardening supplies
- Decorative cup
- Decorative pillow and pillowcase
- Easy puzzle books, decorative pencils and sharpener



THANK YOU



Thank you all who turned in pillowcases to me at the October meeting.

I counted them in my Miles of Pillowcase Smiles Campaign.
Total 213 Pillowcases

I am always in need of Pillowcases.

Thank you!!



Let's Go Shopping!







STACY DONG

832.392.3625 quilterscabintx@gmail.com



www.quilterscabin.com









17515 Spring Cypress, Ste. C-Box 160

Cypress, TX 77429

Phone: 832-349-5105 J. K. KLEVORN Fax: 734-749-0750 **Enrolled Agent** Jkklevorn@taxlady7.com

1-877-764-1271 Texas and Michigan






Advertising: \$25 per year for TCQG members; \$50 per year non-members. Please contact Lynn Loyd at Lynn.Loyd@att.net



Please support our great family of sponsors...we couldn't do this without them!







Makin⁵ Stitches

Kathie Spargo

By Appointment Only

Contact Tel: 832-671-0696 dohamamma@hotmail.com

Quilting Services Computer Guided Edge to Edge Custom Binding

Free Motion Machine Rentals



MAGNOLIA MANOR RETREAT

LISA RENFROW



26250 RILEY ROAD WALLER, TEXAS 77484 (936)-372-5801

MAGNOLIARETREATS@GMAIL.COM WWW.MAGNOLIAMANORRETREAT.COM

Mel's Sewing Machine Service

Melvin Ballard

Owner

We Repair all Makes and Models

Sewing Machines Sergers Embroidery Machines Industrial Machines

1923 Hamlin Valley Dr Houston, Texas 77090 Phone: 713-515-4774 Fax: 281-444-1256

1melvin1@sbcglobal.net

Let's Go Shopping!

Please support our great family of sponsors...we couldn't do this without them!

Painted Pony 'n Quilts

1015 S. Broadway, La Porte, Tx 77571 M-F 10am-5pm; Sat. 10am-4pm



Perfect Mother's Day Gift

Sterling silver Quilter's Bell Exclusive only from Painted Pony 'n Quilts!


Visit us online: www.ppnq.com, Facebook & Instagram Contact us: ppnqstaff@ppnq.com or 281-471-5735





Easily Pick Up and Release Pins, Needles, Fish Hooks, Paperclips, Screws, etc.

Order online www.MagnaFingers.com



Christine@MagnaFingers.com • 832-978-5683 • Invented in Cy-Fair

For more information, please see or email Sharon Castillo at sharonfcastillo@gmail.com.



Sandra Goldsby Ind. Future Executive Sr. Sales Director 14203 Decker Drive Magnolia, TX 77355 281-356-7747 sjgoldsby@gmail.com www.marykay.com/sgoldsby





11703 Spring Cypress Rd., Ste. D, Tomball 346-236-4353 • www.honeysucklelanequilting.com



Advertising: \$25 per year for TCQG members; \$50 per year non-members. Please contact Lynn Loyd at Lynn.Loyd@att.net

Let's Go Shopping!



Please support our great family of sponsors...we couldn't do this without them!



Please contact Martha

The Hummingbird Retreat

103 Roundabout Lane Huntsville, TX 77320

phone: 963-661-0684

martha@thehummingbirdretreat.com



APQS George, a sit down long arm machine, is for sale for \$5,900. It was \$7,200 new. APQS has agreed to give a 2 year warranty to this mac

I am also including the following: Martelli's 8" & 11" FMQ hoops (\$120), Ruler Foot ([\$140] came with a scoop foot so a total of feet), Pet Grooming Arm ([\$45] for quilt suspension), Patsy Thompson Designs Quilt Suspension System (\$100), Bobbin Winder, 2 Aluminum L Bobbins, 5 prewound bobbins (2 are magna glide), 1 Glide 5000m thread, & manual. The value of these items is \$405.

Because George has been discontinued, this is a great buy for someone wanting an APQS sit down machine, especially since it has a 2 year warranty.

If interested, please contact:

Lavena Wyatt, 713-444-4223, lavenawyatt@gmail.com



President Janet Winkler

VP—Administration Cynthia Blossom

VP—Financial Oversight Shari Stone

Treasurer Ginny Hilton

Secretary Dawn Yates

Membership Becky Burkett

Programs-Sr. Chair Sheila Kristynik

Programs- Jr. Chair Char Peterson

Registered Agent- (Corp) Lynn Loyd

Board of Directors (Corp) Linda Love

Mary Jane Sterbanz

Charmaine Fritchey

Block of the Month Elaine Bullard

Blog Sharon Castillo

Publicity/Social Media SuZanne Gilbride

Charity Bee Chair Sharon Castillo

Quilt Show Chair Barbara Boone

Debbie Kelton

Door Prizes Donna Vandiver

Head Bee Keeper Charmaine Fritchey

Holiday Bash Chair Lisa Hart

Hospitality Marie Engelhart

Magazines Deborah Dodge

Newsletter Janice Toler

Property Management Karl Burkett
Storybook Quilts Sara Ballard